

Magellan Global Equities Fund (Currency Hedged) (Managed Fund) ARSN: 606 840 206 ASX code: MHG

Fund Facts

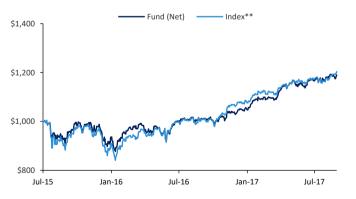
i ona i ucco			
Portfolio Manager	Hamish Douglass		
Structure	ASX-quoted Global Equities Fund, \$AUD Hedged		
Inception Date	4 August 2015		
Management & Administration Fee ¹	1.35% per annum		
Fund Size	AUD \$54.4 million		
Distribution Frequency	Annually at 30 June		
Performance Fee ¹	10.0% of the excess return over the higher of the Index Relative Hurdle (MSCI World Net Total Return Index (hedged to AUD)) and the Absolute Return Hurdle (the yield of 10-year Australian Government Bonds). Additionally, the Performance Fees are subject to a high water mark.		
iNAV tickers	Bloomberg Thomson Reuters IRESS	MHG AU Equit MHG.AX MHG.AXW	yMHGIV Index MHGn.IDOC MHGNAV.ETF

¹All fees are inclusive of the net effect of GST

Fund Features

- Currency hedged version of the ASX-guoted Magellan Global Equities Fund (Managed Fund)
- · Fund is actively managed
- · Minimum administration for investors; no paperwork needed to trade
- · Units can be bought or sold on the ASX like any other listed security
- · Efficient and live pricing
- · Provision of liquidity by the Fund
- · Settlement via CHESS
- · Magellan has significant investment alongside unit holders.

Performance Chart growth of AUD \$1,000*



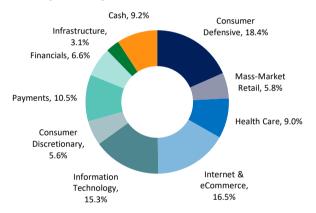
Fund Performance*

	Fund (%)	Index (%)**	Excess (%)
1 Month	0.8	2.4	-1.6
3 Months	3.8	4.2	-0.4
6 Months	8.4	7.3	1.1
1 Year	17.6	19.4	-1.8
2 Years (% p.a.)	13.2	15.5	-2.3
Since Inception (% p.a.)	8.4	9.0	-0.6

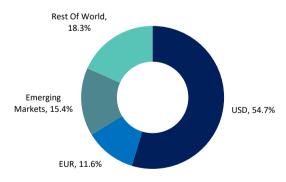
Top 10 Holdings

	Sector#	%
Apple Inc	Information Technology	7.3
Alphabet Inc	Internet & eCommerce	6.5
Facebook Inc-A	Internet & eCommerce	5.9
Lowe's Co Inc	Consumer Discretionary	5.6
Visa Inc	Payments	5.5
Starbucks Corp	Consumer Defensive	4.3
Microsoft Corp	Information Technology	4.2
eBay Inc	Internet & eCommerce	4.2
Wells Fargo & Co	Financials	3.9
Kraft Heinz Co	Consumer Defensive	3.8
	TOTAL:	51.2

Sector Exposure by Source of Revenue#



Geographical Exposure by Source of Revenue#



* Calculations are based on the monthly ASX released net asset value with distributions reinvested, after origoing fees and expenses but excluding individual tax, member fees and entry fees (if applicable). Fund Inception 4 August 2015. Returns denoted in AUD.

Sectors are internally defined. Geographical exposure is calculated on a look through basis based on underlying revenue exposure of individual companies held within the portfolio.

Market Commentary

Global stocks set record highs as they rose for a sixth straight quarter in the September quarter after US companies posted better-than-expected earnings for the second quarter, reports showed the world's major economies were growing in unison for the first time in a decade, the Federal Reserve reiterated that monetary policy would likely only be tightened gradually and Angela Merkel won a fourth term as chancellor of Germany.

In the US, 73% of S&P 500 companies reported 'positive' earnings-per-share surprises for the second quarter while 'blended earnings growth' reached 10.3%, according to FactSet, as the tech giants shone. In news on the economy, the third reading on second-quarter GDP showed the US economy expanded at an annualised rate of 3.1% over the three months to June, the fastest pace in two years, while the jobless rate stayed around 16-year lows.

In Europe, stocks rose on Merkel's victory and upbeat economic reports such as the one showing the eurozone economy expanded 0.6% in the second quarter, to be 2.3% higher than 12 months earlier.

In other news, Japan's economy grew 1% in the second quarter, its sixth consecutive quarterly expansion, and Prime Minister Shinzō Abe in September called a snap election for October that polls show him winning. In China, the latest readings on industrial production, retail sales and investment disappointed though its economy expanded at a faster-than-expected pace of 6.9% in the 12 months to June.

Ten of the 11 industry classifications within the MSCI World rose in US-dollar terms over the quarter. Energy and materials were the best performers while consumer staples fell.

Fund Commentary

The portfolio recorded a positive return in the quarter. At a stock level, the best performers included investments in PayPal, Visa and Mastercard. PayPal gained after better-thanexpected earnings, which delivered 26% growth in total payments volumes including 50% in mobile transactions. Visa rose after its earnings topped analyst expectations for the third straight quarter, aided by outperformance of Visa Europe relative to the expectations held at the time of the acquisition. Mastercard rallied after second-quarter revenue hit a record as volumes and transactions on its network rose.

Stocks that lagged included investments in Kraft Heinz, Starbucks and HCA. Kraft Heinz slid after second-quarter revenue fell more than expected though cost-cutting boosted profit beyond analyst estimates. Starbucks fell amid cautious market commentary as to the outlook for growth in retail traffic and store footprint and the company slightly reduced its annual profit forecast. HCA fell amid uncertainty as to whether or not the ACA repeal bill would be passed given expiration of the budget reconciliation in the month of September.



Kraft Heinz – A leaner consumer brands giant looking to expand

3G Capital is a Brazilian-based private-equity firm with an almost-unparalleled record of improving businesses. The company is now a major shareholder of Kraft Heinz, which it manages. It is intent on making the world's fifth-largest food and beverage group more efficient and even bigger.

3G's owners first built their reputations for enhancing household-name businesses largely through improving and expanding brewing companies. They started with ownership of the Brazilian brewer Brahma in 1989 and by 2016 had formed the world's biggest brewer in Anheuser-Busch InBev, which sells about one in three beers worldwide through brands such as Budweiser, Corona and Stella Artois.

In recent times, 3G expanded into the consumer-packagedgoods industry. In 2013, 3G joined with Berkshire Hathaway to buy HJ Heinz for US\$23 billion, which it took private and ran more efficiently. Two years later came an even bigger creation: 3G and Berkshire Hathaway spent US\$50 billion to purchase the listed Kraft Foods and merge it with the moreprofitable Heinz. 3G owns 24% and Berkshire Hathaway 27% of the group that recorded US\$26.5 billion in sales in 2016.

The core strategy of Kraft Heinz is to expand profit margins on its global brands while using the cash generated from these businesses to expand its presence in the consumerpackaged-goods sector, an industry ripe for consolidation.

This dual strategy – improving the profitability of existing lines while looking to expand through takeovers – means that Kraft Heinz is partially insulated from the angst plaguing consumer brands in the age of e-commerce and healthier lifestyles. If the Amazons of the world and better diets reduce the demand for competing brands, these companies may become more attractive takeover targets for Kraft Heinz. As such, Kraft Heinz appears to be entering a future where its products will become more profitable and where it will add more profitable lines. The company's outlook, in short, is for higher earnings in coming years.

Even with 3G in charge, Kraft Heinz has challenges. One problem is that 3G's reputation for using cost-cutting to improve businesses often stokes opposition to its bids, especially from the targets as was shown with Kraft Heinz's failed bid for Unilever this year. The US\$143 billion bid for the Anglo-Dutch food and personal care company was abandoned at launch because Unilever painted it as unfriendly.

Another challenge for Kraft Heinz is boosting sales when the consumer-packaged-goods industry's revenue is susceptible to being substituted for private labels and to being overlooked by people who prefer natural and organic foods. Even considering these risks, though, the 3G-led drive to improve profitability and its expansion ambitions make Kraft Heinz an attractive risk-reward proposition for investors.

Long history

HJ Heinz's history goes back to 1869 when Henry John Heinz started selling homegrown horseradish in Pennsylvania. By the time 3G took control of Heinz in 2013, the company was one of the world's most recognised brands. But Heinz was struggling to grow sales.

Kraft's history starts with the entangled story of three US entrepreneurs – James Kraft who started a cheese business in Chicago in 1903, Charles Post who founded a cereal company in Michigan in 1895, and Oscar Mayer who began a meat business in Detroit in 1883. By 2015, Kraft boasted more than 70 major consumer brands including Kool-Aid and Lifesavers and its products were found in nearly all US homes. It too faced challenges at the time.

The merger brought together a company that has eight brands, including Maxwell House, Philadelphia cheese and Planters nuts and the Kraft and Heinz brands, that earn more than US\$1 billion in revenue each year.

3G boasts that it is a "strong meritocracy" in that employees must perform or they are out – others would describe the investment firm as a "ruthless meritocracy". Whatever description is more apt, since assembling Kraft Heinz two years ago, 3G has reduced the company's workforce by about 13,000 down to 42,000 workers and closed several plants including iconic ones. On a pro forma basis (assuming Kraft and Heinz were combined from the start of 2014), sales have declined by 9% but operating profits have increased 40% over the past two years, because profit margins have expanded by half to about 28%, well above industry averages of about 16%.

It's this 3G ability to improve the businesses it takes control of plus the potential for takeovers within the consumerpackaged-goods industry that make Kraft Heinz a stock to watch.

Important Information: Units in the fund(s) referred to herein are issued by Magellan Asset Management Limited (ABN 31 120 593 946, AFS Licence No 304 301). Past performance is not necessarily indicative of future results and no person guarantees the future performance of the fund(s), the amount or timing of any return from the fund(s), or that the investment objectives of the fund(s) will be achieved. This material has been provided for general information purposes and must not be construed as investment advice. It does not take into account the investment objectives, financial situation or particular needs of any particular person. Investors should consider obtaining professional investment advice tailored to their specific circumstances and should read the relevant Product Disclosure Statement (PDS) applicable to the fund(s) prior to making any investment decisions. The PDS for the fund(s) is available at www.magellangroup.com.au or can be obtained by calling 02 9235 4888. Any trademarks, logos, and service marks contained herein may be the registered and unregistered trademarks of their respective owners. Nothing contained herein should be construed as granting by implication, or otherwise, any licence or right to use any trademark displayed without the written permission of the owner. No part of this material may be reproduced or disclosed, in whole or in part, without the prior written consent of Magellan Asset Management Limited.