

Magellan High Conviction Fund

ARSN: 164 285 947

Fund Facts

Fund Facts				
Portfolio Manager	Hamish Douglass and Chris Wheldon			
Structure	Global Equity Fund			
Inception Date	Magellan High Conviction Fund Class A: 1 July 2013 Magellan High Conviction Fund Class B: 15 November 2017			
Management Fee ¹	Magellan High Conviction Fund Class A: 1.50% per annum Magellan High Conviction Fund Class B: 0.78% per annum			
Buy/Sell Spread ¹	0.07%/0.07%			
Fund Size	AUD \$649.2 million			
Distribution Frequency	Annually at 30 June			
	Magellan High Conviction Fund Class A: 10.0% of the excess return of the units of the Fund above the Absolute Return performance hurdle (10% per annum).			
Performance Fee ¹	Magellan High Conviction Fund Class B: 20% of the excess return of Class B Units above the Absolute Return performance hurdle (10% per annum). The performance fee for Class B Units is subject to a cap of 2.22% per annum.			
	Performance fees are subject to a high-water mark.			

¹All fees are inclusive of the net effect of GST

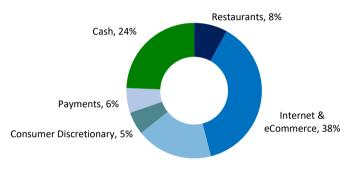
Fund Features

- Unconstrained, long-only, highly concentrated
- · High quality global equity strategy
- High individual stock exposure 8 to 12 stocks
- Ability to actively hedge currency exposures, currently 20% hedged to AUD¹
- Typical cash exposure between 0% 50%
- \$10,000 minimum initial investment.

Top 5 Holdings

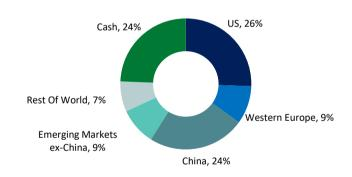
In alphabetical order	Sector#	
Alibaba Group Holding Ltd	Internet & eCommerce	
Alphabet Inc	Internet & eCommerce	
Facebook Inc-A	Internet & eCommerce	
Microsoft Corp	Information Technology	
Starbucks Corp	Restaurants	

Sector Exposure by Source of Revenue#

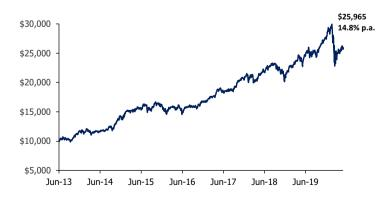


Information Technology, 18%

Geographical Exposure by Source of Revenue#



Performance Chart growth of AUD \$10,000*



Fund Performance*

	Conviction	Magellan High Conviction Find – Class B (%)	Magellan Global Fund (%)	Magellan Global Fund (Hedged) (%)
1 Month	2.2	2.2	1.8	3.2
3 Months	-4.5	-4.4	-0.5	0.7
6 Months	-4.5	-4.3	1.4	-2.3
1 Year	11.6	11.9	16.3	9.0
3 Years (% p.a.)	11.2	-	14.5	9.6
5 Years (% p.a.)	10.5	-	11.8	8.9
Since Inception (% p.a.)	14.8	-	-	-

Important Information: Units in the fund(s) referred to herein are issued by Magellan Asset Management Limited (ABN 31 120 593 946, AFS Licence No 304 301). Past performance is not necessarily indicative of future results and no person guarantees the future performance of the fund(s), the amount or timing of any return from the fund(s), or that the investment objectives of the fund(s) will be achieved. This material has been provided for general information purposes and must not be construed as investment advice. It does not take into account the investment objectives, financial situation or particular needs of any particular person. Investors should consider obtaining professional investment advice tailored to their specific circumstances and should read the relevant Product Disclosure Statement (PDS) applicable to the fund(s) prior to making any investment decisions. The PDS for the fund(s) is available at www.magellangroup.com.au or can be obtained by calling 02 9235 4888. Any trademarks, logos, and service marks contained herein may be the registered and unregistered trademarks of their respective owners. Nothing contained herein should be construed as granting by implication, or otherwise, any licence or right to use any trademark displayed without the written permission of the owner. No part of this material may be reproduced or disclosed, in whole or in part without the prior written consent of Magellan Asset Management Limited.

MHCF43982

^{*} Sectors are internally defined. Geographical exposure is calculated on a look through basis based on underlying revenue exposure of individual companies held within the portfolio.

† The Fund is currently exercising its ability to hedge some of the capital component of the foreign currency exposure of the Fund arising from investments in overseas markets back to Australian dollars.

† Calculations are based on exit price with distributions reinvested, after ongoing fees and expenses but excluding individual tax, member fees and entry fees (if applicable). Fund Inception 1 July 2013. Returns denoted in AUD.