

Magellan High Conviction Fund

ARSN: 164 285 947

Fund Facts

runa racts	
Portfolio Managers	Chris Wheldon, CFA and Michael Poulsen, CFA
Structure	Global Equity Fund
Inception Date	Magellan High Conviction Fund Class A: 1 July 2013 Magellan High Conviction Fund Class B: 15 November 2017
Management Fee ¹	Magellan High Conviction Fund Class A: 1.50% per annum Magellan High Conviction Fund Class B: 0.78% per annum
Buy/Sell Spread ¹	0.07%/0.07%
Fund Size	AUD \$297.3 million
Distribution Frequency	Semi-annually
	Magellan High Conviction Fund Class A: 10% of the excess return of the units above the Absolute Return performance hurdle (10% per annum).
Performance Fee ¹	Magellan High Conviction Fund Class B: 20% of the excess return of the units above the Absolute Return performance hurdle (10% per annum). The performance fee for Class B Units is subject to a cap of 2.22% per annum.
	Performance fees are subject to a high-water mark.

¹All fees are inclusive of the net effect of GST

Fund Features

- Targets attractive risk-adjusted long-term compounding
- · High quality, all-cap universe
- Deep, proprietary fundamental research
- 10-20 concentrated holdings
- \$10,000 minimum initial investment.

7 Year rolling returns (measured monthly)^*

Against the 10% p.a. performance fee hurdle	1 Year	Since Inception
No of observations	12	28
Average excess return (% p.a.)	-0.9	1.9
Outperformance consistency	33%	71%

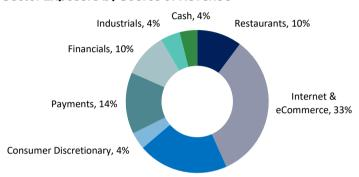
Fund Performance[^]

	Magellan High Conviction Fund - Class A (%)	Magellan High Conviction Fund – Class B (%)
1 Month	-3.3	-3.3
3 Months	-0.8	-0.6
1 Year	-25.0	-24.5
3 Years (% p.a.)	-2.2	-1.9
5 Years (% p.a.)	4.2	-
7 Years (% p.a.)	6.0	-
Since Inception (% p.a.)	9.6	-

Top 5 Holdings

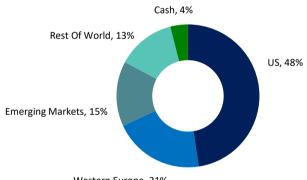
In alphabetical order	Sector#
Alphabet Inc	Internet & eCommerce
Amazon.com Inc	Internet & eCommerce
Intercontinental Exchange Inc	Financials
Microsoft Corporation	Information Technology
Visa Inc	Payments

Sector Exposure by Source of Revenue#



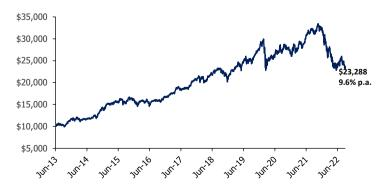
Information Technology, 20%

Geographical Exposure by Source of Revenue#



Western Europe, 21%

Performance Chart growth of AUD \$10,000^



Calculations are based on exit price with distributions reinvested, after ongoing fees and expenses but excluding individual tax, member fees and entry fees (if applicable). Fund Inception 1 July 2013. Returns denoted in AUD.

7-year returns are based on the Magellan High Conviction Fund - Class A, calculated and rolled monthly in AUD, with the outperformance consistency indicating the percentage of positive excess returns since inception.

Fectors are internally defined. Geographical exposure is calculated on a look through basis based on underlying revenue exposure of individual companies held within the portfolio. Exposures may not sum to 100% due to

Market Commentary

Global stocks slumped for a third consecutive quarter in the three months to September after a higher-than-expected reading on US inflation signalled the Federal Reserve would respond aggressively, faster inflation fuelled by higher energy prices and a rising US dollar pressured other central banks including the European Central Bank to raise rates, speculation increased that China's economy is in trouble, and new UK Prime Minister Liz Truss lost the confidence of investors when announcing an unfunded widening in the budget deficit. During the quarter, nine of the 11 sectors fell in US-dollar terms. Communications (-12%) fell the most while consumer staples (+2.1%) rose most. The Morgan Stanley Capital International World Index lost 6.2% in US dollars but rose 0.3% in Australian currency after the Australian dollar dived.

US stocks dropped after the inflation report for August fanned expectations the Fed would need to raise the cash rate more than expected and keep it higher for longer. While the report showed consumer prices were flat in August (for a 12-month rate of 8.3%), the core measure that strips out food and energy prices jumped a higher-than-expected 0.5% in the month (for a 12-month rate of 6.3%). The Fed responded by raising the cash rate by 0.75% in September to between 3% and 3.25%. This followed a similar hike in June and July and marked the fifth increase since March when the rate was close to 0%. In political news, Congress passed a bill dubbed the Inflation Reduction Act, which, as it contains an estimated US\$375 billion in measures to fight climate change, President Joe Biden hailed as the "biggest step forward on climate ever". The S&P 500 Index slumped 5.3%.

European stocks dropped after the European Central Bank raised interest rates for the first time since 2011 and warned "sacrifice" was needed to tame inflation, and eurozone inflation accelerated to a fresh record high. Italy's government fell and sent the country to a snap election, and the UK opted for a new prime minister, who triggered a financial and political crisis with unfunded fiscal stimulus that included tax cuts for higher earners and relief for higher energy prices. The ECB raised its key rate in two steps by a bigger-thanexpected 125 basis points to 0.75%, to end eight years of negative rates. The central bank acted after monthly reports showed inflation setting fresh record highs - culminating in a reading of 10% in the 12 months to September. Inflation rose as benchmark electricity prices peaked 1,000% above their average of the past decade, and the euro fell to a 20-year low against the dollar (which boosts import prices). The central bank unveiled its 'transmission protection instrument' that is designed to stop the spread between sovereign yields widening too much. In political news, Italy's prime minister elect after the September poll is Giorgia Meloni of the Brothers of Italy party, who is described as centre right by the Italian media. In the UK, Prime Minister Boris Johnson resigned after losing the confidence of his party and was replaced by Truss. The new leader announced a 'mini-budget' that added to government debt and inflation pressures and triggered talk she would soon be removed. The Bank of England was forced to intervene to stop a systemic crash after bond prices plunged. The Euro Stoxx 50 Index shed 3.3%.

Japan's Nikkei 225 Index dipped 1.7% as news the economy expanded a revised annualised 3.5% in the three months to June limited losses. Australia's S&P/ASX 200 Accumulation Index rose 0.4% on higher commodity and energy prices, even as the Reserve Bank of Australia raised the cash rate every month by 50 basis points, to take the rate to 2.35%, to fight inflation that reached 6.1% in the 12 months to June. China's CSI 300 Index plunged 15% as reports showed repeated zero-covid-related lockdowns and heatwaves had inflicted so much damage on the economy that authorities needed to respond with stimulus, the vuan slumped to a record low in offshore trading of below 7.2 to the US dollar. and China fired ballistic missiles over Taiwan to protest against a visit by US House of Representative Speaker Nancy Pelosi. The MSCI Emerging Markets Index shed 13% in US dollars as concerns rose a higher US dollar, rising food prices and higher US interest rates could destabilise countries, and Brazil's presidential election loomed that could send the country into a political crisis if either right-leaning President Jair Bolsonaro or former leftist president Luiz Inacio Lula da

Fund Commentary

The portfolio recorded a negative return for the quarter. The biggest detractors in local-currency terms were the strategy's holdings in Microsoft, Alphabet and Visa. The trio slid mainly because they are proxies for economic activity: Microsoft for business IT investment; Alphabet, the owner of Google, for advertising; and Visa for consumer spending. A further blow for Microsoft was that its US\$69 billion purchase of computer games developer Activision Blizzard faces a probe by the UK regulators over whether or not it could hamper competition.

The biggest contributors included the investments in Netflix and Amazon.com. Netflix gained after the streaming TV leader reported it lost a fewer-than-expected 970,000 subscribers in the second quarter and the company announced it will partner with Microsoft on its new ad-supported tier. Amazon rose after reporting second-quarter revenue that beat estimates and predicted sales could rise 17% in the current quarter thanks to third-party selling and sustained growth in its AWS cloud division.

Index movements are in local currency. US GDP statistics come from the US Department of Commerce, while US employment and inflation statistics are published by the US Department of Labor. EU economic statistics come from Eurostat. UK statistics are released by the Office for National Statistics. Japanese economic statistics come from the Ministry of Economy, Trade and Industry, the Ministry of Finance and the Ministry of Foreign Affairs (GDP). Australian economic statistics are released by the Australia Bureau of Statistics. China's economic statistics are compiled by the National Bureau of Statistics of China.

