



Magellan Infrastructure Fund (Currency Hedged) (Managed Fund)

ARSN: 612 467 580 ASX code: MICH

Fund Facts

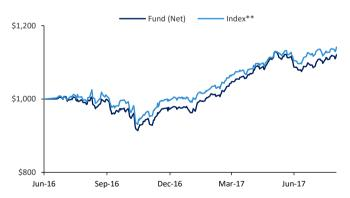
Portfolio Manager Structure ASX-quoted Global Infrastructure Fund Inception Date 19 July 2016 Management & Administration Fee1 Fund Size AUD \$106.0 million Distribution Frequency Six Monthly 10% of the excess return of the units of the Fund above the higher of the Index Relative Hurdle (S&P Global Infrastructure Index A\$ Hedged Net Total Return) and the Absolute Return Hurdle (the yield of 10-year Australian Government Bonds). Additionally, the Performance Fees are subject to a high water mark. Bloomberg Thomson Reuters MICHIV MICHIV Index MICHIAXW MICHINAV.ETF	. a.i.a.i.acto			
Inception Date 19 July 2016 Management & Administration Fee¹ Fund Size AUD \$106.0 million Distribution Frequency Six Monthly 10% of the excess return of the units of the Fund above the higher of the Index Relative Hurdle (S&P Global Infrastructure Index A\$ Hedged Net Total Return) and the Absolute Return Hurdle (the yield of 10-year Australian Government Bonds). Additionally, the Performance Fees are subject to a high water mark. Bloomberg MICHIV MICHIV Index Thomson Reuters MICH.AX MICHIV.IDCC	Portfolio Manager	Gerald Stack		
Management & Administration Fee1 Fund Size AUD \$106.0 million Distribution Frequency Six Monthly 10% of the excess return of the units of the Fund above the higher of the Index Relative Hurdle (S&P Global Infrastructure Index A\$ Hedged Net Total Return) and the Absolute Return Hurdle (the yield of 10-year Australian Government Bonds). Additionally, the Performance Fees are subject to a high water mark. Bloomberg MICHIV MICHIV Index Thomson Reuters MICH.AX MICHIN.IDCC	Structure	ASX-quoted Global Infrastructure Fund		
Fund Size AUD \$106.0 million Distribution Frequency Six Monthly 10% of the excess return of the units of the Fund above the higher of the Index Relative Hurdle (S&P Global Infrastructure Index A\$ Hedged Net Total Return) and the Absolute Return Hurdle (the yield of 10-year Australian Government Bonds). Additionally, the Performance Fees are subject to a high water mark. Bloomberg MICHIV MICHIV Index Thomson Reuters MICH.AX MICHIN.IDCC	Inception Date	19 July 2016		
Performance Fee ¹ Six Monthly 10% of the excess return of the units of the Fund above the higher of the Index Relative Hurdle (S&P Global Infrastructure Index A\$ Hedged Net Total Return) and the Absolute Return Hurdle (the yield of 10-year Australian Government Bonds). Additionally, the Performance Fees are subject to a high water mark. Bloomberg MICHIV MICHIV Index Thomson Reuters MICH.AX MICHIN.IDCC	<u> </u>	1.05%		
Performance Fee ¹ 10% of the excess return of the units of the Fund above the higher of the Index Relative Hurdle (S&P Global Infrastructure Index A\$ Hedged Net Total Return) and the Absolute Return Hurdle (the yield of 10-year Australian Government Bonds). Additionally, the Performance Fees are subject to a high water mark. Bloomberg MICHIV MICHIV Index Thomson Reuters MICH.AX MICHIN.IDCC	Fund Size	AUD \$106.0 million		
Performance Fee ¹ Fund above the higher of the Index Relative Hurdle (S&P Global Infrastructure Index A\$ Hedged Net Total Return) and the Absolute Return Hurdle (the yield of 10-year Australian Government Bonds). Additionally, the Performance Fees are subject to a high water mark. Bloomberg MICHIV MICHIV Index Thomson Reuters MICH.AX MICHIN.IDCC	Distribution Frequency	Six Monthly		
iNAV tickers Thomson Reuters MICH.AX MICHin.IDCC	Performance Fee ¹	Fund above the higher of the Index Relative Hurdle (S&P Global Infrastructure Index A\$ Hedged Net Total Return) and the Absolute Return Hurdle (the yield of 10-year Australian Government Bonds). Additionally, the Performance Fees are subject to a high water		
	iNAV tickers	Thomson Reuters	MICH.AX	MICHin.IDCC

¹All fees are inclusive of the net effect of GST

Fund Features

- · ASX quoted version of Magellan Infrastructure Fund
- · Fund is actively managed
- · Minimum administration for investors; no paperwork needed to trade
- · Units can be bought or sold on the ASX like any other listed security
- · Efficient and live pricing
- · Provision of liquidity by the Fund
- · Settlement via CHESS
- · Magellan has significant investment alongside unit holders

Performance Chart growth of AUD \$1,000*



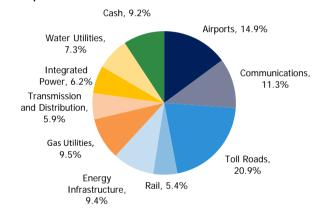
Fund Performance*

	Fund (%)	Index (%)**	Excess (%)
1 Month	2.8	1.7	1.1
3 Months	0.8	2.2	-1.4
6 Months	10.9	10.9	0.0
1 Year	13.8	14.9	-1.1
Since Inception (% p.a.)	10.8	12.6	-1.8

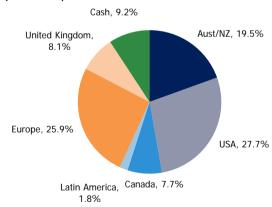
Top 10 Holdings

In alphabetical order	Sector#
Aeroports De Paris	Airports
American Tower Corp	Communications
Atlantia SpA	Toll Roads
Crown Castle International	Communications
Enbridge Inc	Energy Infrastructure
National Grid PLC	Transmission and Distribution
Sempra Energy	Gas Utilities
Sydney Airports	Airports
Transurban Group	Toll Roads
United Utilities Group Plc	Water Utilities

Sector Exposure#



Geographical Exposure#



Important Information: Units in the fund(s) referred to herein are issued by Magellan Asset Management Limited (ABN 31 120 593 946, AFS Licence No 304 301). Past performance is not necessarily indicative of future results and no person guarantees the future performance of the fund(s), the amount or timing of any return from the fund(s), or that the investment objectives of the fund(s) will be achieved. This material has been provided for general information purposes and must not be construed as investment advice. It does not take into account the investment objectives, financial situation or particular needs of any particular person. Investors should consider obtaining professional investment advice tailored to their specific circumstances and should read the relevant Product Disclosure Statement (PDS) applicable to the fund(s) prior to making any investment decisions. The PDS for the fund(s) is available at www.magellangroup.com.au or can be obtained by calling 02 9235 4888. Any trademarks, logos, and service marks contained herein may be the registered and unregistered trademarks of their respective owners. Nothing contained herein should be construed as granting by implication, or otherwise, any licence or right to use any trademark displayed without the written permission of the owner. No part of this material may be reproduced or disclosed, in whole or in part without the prior written consent of Magellan Asset Management Limited.

^{*} Calculations are based on the monthly ASX released net asset value with distributions reinvested, after ongoing fees and expenses but excluding individual tax, member fees and entry fees (if applicable). Fund Inception 19 July 2016.

The index is the S&P Global Infrastructure Index A\$ Hedged Net

Sectors are internally defined. Geographical exposures are by domicile of listing.