Magellan Infrastructure Fund

Fund Update: 30 April 2014

Key Facts

Portfolio Manager
Gerald Stack
Administration Fee ¹
1.05% p.a.

Structure
Infrastructure Fund,
\$A hedged

Structure Fund,
\$Buy/Sell Spread¹
0.15%/0.15%

Inception date Fund Size
1 July 2007 AUD \$616.8 million

Performance Fee¹

10.0% of the excess return of the Units of the Fund above the higher of the Index Relative hurdle (UBS Developed Infrastructure and Utilities Net Total Return Index (hedged to AUD)) and the Absolute Return Hurdle (the yield of 10-year Australian Government Bonds). Additionally, the Performance Fees are subject to a high water mark.

¹All fees are exclusive of the net effect of GST

Performance²

	F al 0/	I.a.d. 0/3	France Dateurs 0/
	Fund %	Index % ³	Excess Return %
1 Month	1.3	1.9	-0.6
3 Months	7.2	8.9	-1.7
6 Months	9.5	9.8	-0.3
1 Year	14.2	11.5	2.7
2 Years (% p.a.)	18.5	17.3	1.2
3 Years (% p.a.)	14.5	12.3	2.2
4 Years (% p.a.)	17.2	11.7	5.5
5 Years (% p.a.)	19.0	13.8	5.2
Since Inception (% p.a.)	6.5	3.8	2.7
Since Inception	53.8	29.1	24.7

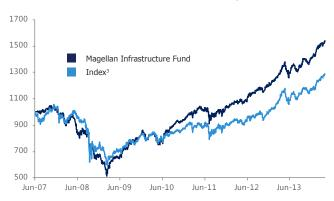
Top 10 Holdings

rop zo moranigo	
In alphabetical order	
American Water Works	Water Utilities
Atlantia	Toll Roads
Auckland Airport	Airports
Enbridge	Energy Infrastructure
Fraport	Airports
National Grid	Transmission and Distribution
SES	Communications
Sydney Airport	Airports
Transurban Group	Toll Roads
Zurich Airport	Airports

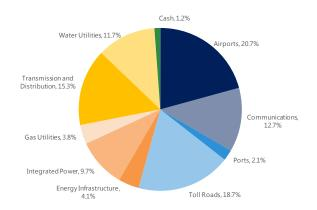
Regional Breakdown⁴

11091011011 = 1 0011101011111			
North America	28.7		
Europe Ex-UK	29.8		
United Kingdom	14.7		
Developed Asia	0.1		
Emerging Markets	3.7		
Australia	16.9		
New Zealand	4.7		
Other	0.2		
Cash	1.2		
Total	100		

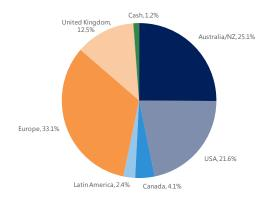
Performance Chart Growth of AUD \$1,000²



Industry Breakdown



Country Exposure by domicile of listing⁵



²Calculations are based on exit price with distributions reinvested, after ongoing fees and expenses but excluding individual tax, member fees and entry fees (if applicable). Fund Inception. 1 July 2007.

³UBS Developed Infrastructure and Utilities Net Total Return Index (hedged to AUD)

⁴Calculated on a domicile of asset basi

⁵The exposures are by domicile of listing. It is our intention to substantially hedge the capital component of the foreign currency exposure of the Fund arising from investments in overseas markets back to Australian Dollars.

www.magellangroup.com.au



